Overview	SNLI and MultiNLI	Hand-built features	nli.experiment	Sentence-encoding	Chained	Attention	Error analysis
00000000	0000000	0000	00000	000000	0000	00000	00000

Natural Language Inference

Christopher Potts

Stanford Linguistics

CS 224U: Natural language understanding April 29 and May 1



Overview	SNLI and MultiNLI	Hand-built features	nli.experiment	Sentence-encoding	Chained	Attention	Error analysis
00000000	00000000	0000	00000	000000	0000	00000	00000

Overview

- 1. Overview
- 2. SNLI and MultiNLI
- 3. Hand-built features
- 4. nli.experiment
- 5. Sentence-encoding models
- 6. Chained models
- 7. Attention
- 8. Error analysis

Associated materials

- 1. Code
 - a. nli.py
 - b. nli_01_task_and_data.ipynb
 - c. nli_02_models.ipynb
- Homework 4 and bake-off 4: hw4_wordentail.ipynb
- 3. Core readings: Bowman et al. 2015a; Rocktäschel et al. 2016
- Auxiliary readings: Goldberg 2015; Dagan et al. 2006; MacCartney & Manning 2008; Williams et al. 2018

Overview	SNLI and MultiNLI	Hand-built features	nli.experiment	Sentence-encoding	Chained	Attention	Error analysis
0000000	00000000	0000	00000	000000	0000	00000	00000

Simple examples

Premise	Relation	Hypothesis
turtle	contradicts	linguist
A turtle danced.	entails	A turtle moved.
Every reptile danced.	neutral	A turtle ate.
Some turtles walk.	contradicts	No turtles move.
James Byron Dean refused to move without blue jeans.	entails	James Dean didn't dance without pants.
Mitsubishi Motors Corp's new vehicle sales in the US fell 46 percent in June.	contradicts	Mitsubishi's sales rose 46 percent.
Acme Corporation reported that its CEO resigned.	entails	Acme's CEO resigned.

NLI task formulation

Does the premise justify an inference to the hypothesis?

- Commonsense reasoning, rather than strict logic.
- Focus on local inference steps, rather than long deductive chains.
- Emphasis on variability of linguistic expression.

Perspectives

- Zaenen et al. (2005): Local textual inference: can it be defined or circumscribed?
- Manning (2006): Local textual inference: it's hard to circumscribe, but you know it when you see it – and NLP needs it.
- Crouch et al. (2006): Circumscribing is not excluding: a reply to Manning.

Connections to other tasks

Dagan et al. (2006)

It seems that major inferences, as needed by multiple applications, can indeed be cast in terms of textual entailment.

[...]

Consequently, we hypothesize that textual entailment recognition is a suitable generic task for evaluating and comparing applied semantic inference models. Eventually, such efforts can promote the development of entailment recognition "engines" which may provide useful generic modules across applications.
 Overview
 SNLI and MultiNLI
 Hand-built features
 nli.experiment
 Sentence-encoding
 Chained
 Attention
 Error analysis

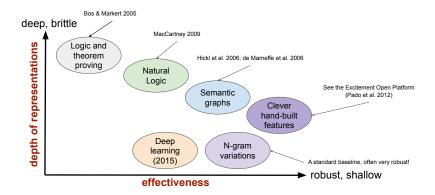
 0000000
 0000000
 00000
 00000
 00000
 00000
 00000
 00000
 00000
 00000
 00000
 00000
 00000
 00000
 00000
 00000
 00000
 00000
 00000
 00000
 00000
 00000
 00000
 00000
 00000
 00000
 00000
 00000
 00000
 00000
 00000
 00000
 00000
 00000
 00000
 00000
 00000
 00000
 00000
 00000
 00000
 00000
 00000
 00000
 00000
 00000
 00000
 00000
 00000
 00000
 00000
 00000
 00000
 00000
 00000
 00000
 00000
 00000
 00000
 00000
 00000
 00000
 00000
 00000
 00000
 00000
 00000
 00000
 00000
 00000
 00000
 00000
 00000
 00000
 00000
 00000
 000

Connections to other tasks

Task	NLI framing
Paraphrase	text \equiv paraphrase
Summarization	text ⊏ summary
Information retrieval	query ⊐ document
Question answering	question ⊐ answer
	Who left? \Rightarrow Someone left
	Someone left ⊐ Sandy left

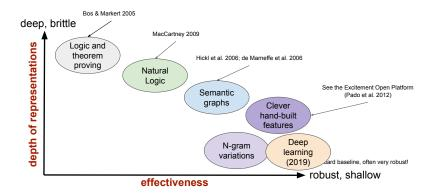
Overview	SNLI and MultiNLI	Hand-built features	nli.experiment	Sentence-encoding	Chained	Attention	Error analysis
00000000	00000000	0000	00000	000000	0000	00000	00000

Models for NLI



Overview	SNLI and MultiNLI	Hand-built features	nli.experiment	Sentence-encoding	Chained	Attention	Error analysis
00000000	00000000	0000	00000	000000	0000	00000	00000

Models for NLI



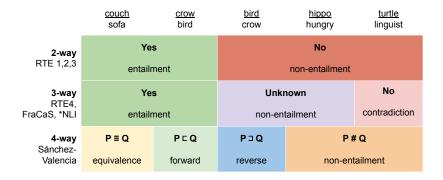
Overview	SNLI and MultiNLI	Hand-built features	nli.experiment	Sentence-encoding	Chained	Attention	Error analysis
000000000	00000000	0000	00000	000000	0000	00000	00000

Other NLI datasets

- The FraCaS textual inference test suite https://nlp.stanford.edu/~wcmac/downloads/
- SemEval 2013 https://www.cs.york.ac.uk/semeval-2013/
- SemEval 2014: Sentences Involving Compositional Knowledge (SICK) http://alt.qcri.org/semeval2014/task1/index.php?id=data-and-tools
- MedNLI (derived from MIMIC III) https://physionet.org/physiotools/mimic-code/mednli/
- XNLI is a multilingual NLI dataset derived from MultiNLI https://github.com/facebookresearch/XNLI
- Diverse Natural Language Inference Collection (DNC) http://decomp.io/projects/diverse-natural-language-inference/
- SciTail (derived from science exam questions and Web text) http://data.allenai.org/scitail/
- Related: 30M Factoid Question-Answer Corpus http://agarciaduran.org/
- Related:The Penn Paraphrase Database http://paraphrase.org/
- The GLUE benchmark (diverse tasks including NLI) https://gluebenchmark.com

Overview	SNLI and MultiNLI	Hand-built features	nli.experiment	Sentence-encoding	Chained	Attention	Error analysis
00000000	00000000	0000	00000	000000	0000	00000	00000

Label sets



 Overview
 SNL1 and MultiNLI
 Hand-built features
 nli.experiment
 Sentence-encoding
 Chained
 Attention
 Error analysis

 0000000
 00000000
 00000
 00000
 00000
 00000
 00000
 00000
 00000
 00000
 00000
 00000
 00000
 00000
 00000
 00000
 00000
 00000
 00000
 00000
 00000
 00000
 00000
 00000
 00000
 00000
 00000
 00000
 00000
 00000
 00000
 00000
 00000
 00000
 00000
 00000
 00000
 00000
 00000
 00000
 00000
 00000
 00000
 00000
 00000
 00000
 00000
 00000
 00000
 00000
 00000
 00000
 00000
 00000
 00000
 00000
 00000
 00000
 00000
 00000
 00000
 00000
 00000
 00000
 00000
 00000
 00000
 00000
 00000
 00000
 00000
 00000
 00000
 00000
 00000
 00000
 00

Hypothesis-only baselines

- In his project for this course (2016), Leonid Keselman observed that hypothesis-only models are strong.
- Other groups have since further supported this (Poliak et al. 2018; Gururangan et al. 2018; Tsuchiya 2018)
- Why does it hold? We can trace this partly to artificial biases in the texts people create, but part of the effect is the result of the way semantic spaces are organized:
 - Specific claims are likely to be premises in entailment cases.
 - General claims are likely to be hypotheses in entailment pairs.
 - Specific claims are more likely to lead to contradiction.

Overview	SNLI and MultiNLI	Hand-built features	nli.experiment	Sentence-encoding	Chained	Attention	Error analysis
00000000	0000000	0000	00000	000000	0000	00000	00000

SNLI and MultiNLI

1. Overview

2. SNLI and MultiNLI

- 3. Hand-built features
- 4. nli.experiment
- 5. Sentence-encoding models
- 6. Chained models
- 7. Attention
- 8. Error analysis

0000000 ●0000000 0000 0000 00000 00000 00000 0000	Overview	SNLI and MultiNLI	Hand-built features	nli.experiment	Sentence-encoding	Chained	Attention	Error analysis
	00000000	●0000000	0000	00000	000000	0000	00000	00000

SNLI

- 1. Bowman et al. 2015a
- 2. All the premises are image captions from the Flickr30K corpus (Young et al. 2014).
- 3. All the hypotheses were written by crowdworkers.
- 4. Some of the sentences reflect stereotypes (Rudinger et al. 2017).
- 5. 550,152 train examples; 10K dev; 10K test
- 6. Mean length in tokens:
 - Premise: 14.1
 - Hypothesis: 8.3
- 7. Clause-types:
 - Premise S-rooted: 74%
 - Hypothesis S-rooted: 88.9%
- 8. Vocab size: 37,026
- 9. 56,951 examples validated by four additional annotators.
 - 58.3% examples with unanimous gold label
 - 91.2% of gold labels match the author's label
 - 0.70 overall Fleiss kappa
- 10. Leaderboard: https://nlp.stanford.edu/projects/snli/

Crowdsourcing methods

Instructions

The Stanford University NLP Group is collecting data for use in research on computer understanding of English. We appreciate your help!

We will show you the caption for a photo. We will not show you the photo. Using only the caption and what you know about the world:

- · Write one alternate caption that is **definitely** a **true** description of the photo.
- Write one alternate caption that might be a true description of the photo.
- Write one alternate caption that is **definitely** an **false** description of the photo.

Photo caption A little boy in an apron helps his mother cook.

Definitely correct Example: For the caption "Two dogs are running through a field." you could write "There are animals outdoors."

Write a sentence that follows from the given caption.

Maybe correct Example: For the caption "Two dogs are running through a field." you could write "Some puppies are running to catch a stick."

Write a sentence which may be true given the caption, and may not be.

Definitely incorrect Example: For the caption "Two dogs are running through a field." you could write "The pets are sitting on a couch."

Write a sentence which contradicts the caption.

Problems (optional) If something is wrong with the caption that makes it difficult to understand, do your best above and let us know here.

Overview SNLI and Multi	NLI Hand-built features	nli.experiment	Sentence-encoding	Chained	Attention	Error analysis
0000000 0000000	0000	00000	000000	0000	00000	00000

Examples

Premise	Relation	Hypothesis
A man inspects the uniform of a figure in some East Asian country.	contradiction ссссс	The man is sleeping
An older and younger man smiling.	neutral n n e n n	Two men are smiling and laughing at the cats playing on the floor.
A black race car starts up in front of a crowd of people.	contradiction ccccc	A man is driving down a lonely road.
A soccer game with multiple males playing.	entailment e e e e e	Some men are playing a sport.
A smiling costumed woman is holding an umbrella.	neutral nnecn	A happy woman in a fairy costume holds an umbrella.

Overview	SNLI and MultiNLI	Hand-built features	nli.experiment	Sentence-encoding	Chained	Attention	Error analysis
00000000	0000000	0000	00000	000000	0000	00000	00000

Event coreference

Premise	Relation	Hypothesis
A boat sank in the Pacific Ocean.		A boat sank in the Atlantic Ocean.
Ruth Bader Ginsburg was appointed to the Supreme Court.	contradiction	l had a sandwich for lunch today

If premise and hypothesis *probably* describe a different photo, then the label is contradiction

Overview	SNLI and MultiNLI	Hand-built features	nli.experiment	Sentence-encoding	Chained	Attention	Error analysis
00000000	0000000	0000	00000	000000	0000	00000	00000

MultiNLI

- 1. Williams et al. 2018
- 2. Train premises drawn from five genres:
 - Fiction: works from 1912–2010 spanning many genres
 - Government: reports, letters, speeches, etc., from government websites
 - The Slate website
 - Telephone: the Switchboard corpus
 - Travel: Berlitz travel guides
- 3. Additional genres just for dev and test (the mismatched condition):
 - The 9/11 report
 - Face-to-face: The Charlotte Narrative and Conversation Collection
 - Fundraising letters
 - Non-fiction from Oxford University Press
 - Verbatim: articles about linguistics
- 4. 392,702 train examples; 20K dev; 20K test
- 5. 19,647 examples validated by four additional annotators
 - 58.2% examples with unanimous gold label
 - 92.6% of gold labels match the author's label
- 6. Test-set labels available as a Kaggle competition.
- 7. Project page: https://www.nyu.edu/projects/bowman/multinli/

ment Sentence-encoding 000000

ncoding Chained

d Attention 00000

Error analysis

MultiNLI annotations

	Matched	Mismatched
ACTIVE/PASSIVE	15	10
ANTO	17	20
BELIEF	66	58
CONDITIONAL	23	26
COREF	30	29
LONG_SENTENCE	99	109
MODAL	144	126
NEGATION	129	104
PARAPHRASE	25	37
QUANTIFIER	125	140
QUANTITY/TIME_REASONING	15	39
TENSE_DIFFERENCE	51	18
WORD_OVERLAP	28	37
	767	753

```
OverviewSNLI and MultiNLIHand-built featuresnli.experimentSentence-encodingChainedAttentionError analysis000000000000000000000000000000000000000000000
```

Code snippets: Readers and Example objects

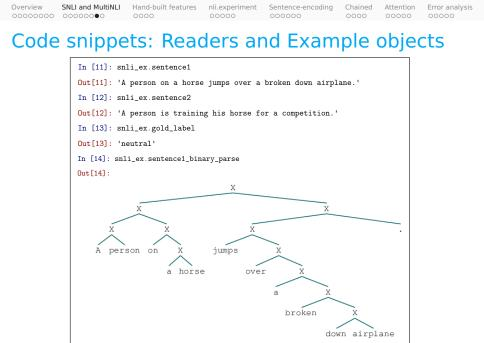
```
In [1]: import nli
    import os
```

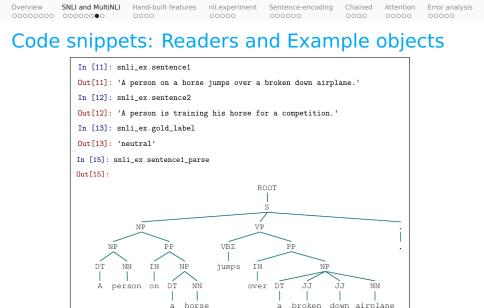
- In [2]: SNLI_HOME = os.path.join("data", "nlidata", "snli_1.0")
 MULTINLI_HOME = os.path.join("data", "nlidata", "multinli_1.0")
- In [3]: snli_train_reader = nli.SNLITrainReader(SNLI_HOME, samp_percentage=0.10)
- In [4]: snli_dev_reader = nli.SNLIDevReader(SNLI_HOME, samp_percentage=0.10)
- In [5]: multi_train_reader = nli.MultiNLITrainReader(SNLI_HOME, samp_percentage=0.10)
- In [6]: multi_matched_dev_reader = nli.MultiNLIMatchedDevReader(SNLI_HOME)
- In [7]: multi_mismatched_dev_reader = nli.MultiNLIMismatchedDevReader(SNLI_HOME)
- In [8]: snli_iterator = iter(nli.SNLITrainReader(SNLI_HOME).read())

```
In [9]: snli_ex = next(snli_iterator)
```

```
In [10]: print(snli_ex)
```

A person on a horse jumps over a broken down airplane. neutral A person is training his horse for a competition.





```
        Overview
        SNLI and MultiNLI
        Hand-built features
        nli.experiment
        Sentence-encoding
        Chained
        Attention
        Error analysis

        00000000
        0000000
        00000
        00000
        00000
        00000
        00000
        00000
        00000
        00000
        00000
        00000
        00000
        00000
        00000
        00000
        00000
        00000
        00000
        00000
        00000
        00000
        00000
        00000
        00000
        00000
        00000
        00000
        00000
        00000
        00000
        00000
        00000
        00000
        00000
        00000
        00000
        00000
        00000
        00000
        00000
        00000
        00000
        00000
        00000
        00000
        00000
        00000
        00000
        00000
        00000
        00000
        00000
        00000
        00000
        00000
        00000
        00000
        00000
        00000
        00000
        00000
        00000
        00000
        00000
        00000
        00000
        00000
        00000
        00000
        00000
        00000
        00000
        00000
        00000
        00000
        00
```

Code snippets: MultiNLI annotations

```
In [1]: import nli
import os
```

```
In [2]: ANN_HOME = os.path.join("data", "nlidata", "multinli_1.0_annotations")
MULTINLI_HOME = os.path.join("data", "nlidata", "multinli_1.0")
```

In [3]: matched_filename = os.path.join(ANN_HOME, "multinli_1.0_matched_annotations.txt")

```
mismatched_filename = os.path.join(ANN_HOME, "multinli_1.0_mismatched_annotations.txt")
```

```
In [4]: matched_ann = nli.read_annotated_subset(matched_filename, MULTINLI_HOME)
```

```
In [5]: len(matched_ann)
```

```
Out[5]: 495
```

```
In [6]: pair_id = '116176e'
ann_ex = matched_ann[pair_id]
print("pairID: {}".format(pair_id))
print(ann_ex['annotations'])
ex = ann_ex['example']
print(ex.sentence1)
print(ex.gold_label)
```

```
print(ex.sentence2)
```

```
pairID: 116176e
['#MODAL', '#COREF']
Students of humman misery can savor its underlying sadness and futility.
entailment
Those who study human misery will savor the sadness and futility.
```

Overview	SNLI and MultiNLI	Hand-built features	nli.experiment	Sentence-encoding	Chained	Attention	Error analysis
00000000	0000000	0000	00000	000000	0000	00000	00000

Hand-built features

1. Overview

2. SNLI and MultiNLI

3. Hand-built features

- 4. nli.experiment
- 5. Sentence-encoding models
- 6. Chained models
- 7. Attention
- 8. Error analysis

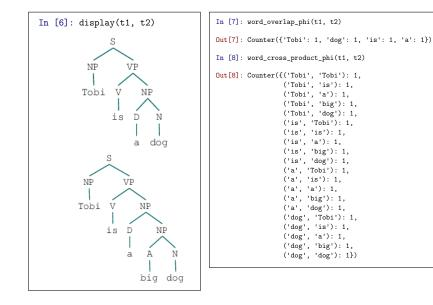
Overview	SNLI and MultiNLI	Hand-built features	nli.experiment	Sentence-encoding	Chained	Attention	Error analysis
00000000	00000000	0000	00000	000000	0000	00000	00000

Word overlap and word-cross product

```
In [1]: from collections import Counter
    from itertools import product
    import nli
    from nltk.tree import Tree
    import os
In [2]: def word_overlap_phi(t1, t2):
        overlap = set([w1 for w1 in t1.leaves() if w1 in t2.leaves()])
        return Counter(overlap)
In [3]: def word_cross_product_phi(t1, t2):
        return Counter([(w1, w2) for w1, w2 in product(t1.leaves(), t2.leaves()])
In [4]: t1 = Tree.fromstring("""(S (NP Tobi) (VP (V is) (NP (D a) (N dog))))""")
In [5]: t2 = Tree.fromstring("""(S (NP Tobi) (VP (V is) (NP (D a) (N dog))))""")
```

OverviewSNLI and MultiNLIHand-built featuresnli.experimentSentence-encodingChainedAttentionError analysis00

Word overlap and word-cross product



Overview	SNLI and MultiNLI	Hand-built features	nli.experiment	Sentence-encoding	Chained	Attention	Error analysis
00000000	00000000	0000	00000	000000	0000	00000	00000

WordNet features

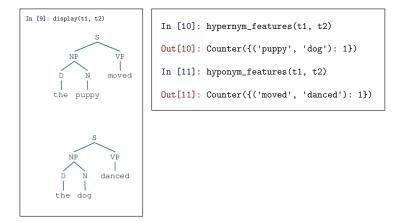
```
In [1]: from collections import Counter
       from itertools import product
       from nltk.corpus import wordnet as wn
       from nltk.tree import Tree
In [2]: puppies = wn.synsets('puppy')
        [h for ss in puppies for h in ss.hvpernyms()]
Out[2]: [Synset('dog.n.01'), Synset('pup.n.01'), Synset('young_person.n.01')]
In [3]: # A more conservative approach uses just the first-listed
        # Synset, which should be the most frequent sense:
       wn.synsets('puppy')[0].hypernyms()
Out[3]: [Synset('dog.n.01'), Synset('pup.n.01')]
In [4]: def wordnet features(t1, t2, methodname);
            pairs = []
            words1 = t1.leaves()
            words2 = t2.leaves()
            for w1, w2 in product(words1, words2):
                hyps = [h for ss in wn.synsets(w1) for h in getattr(ss, methodname)()]
                syns = wn.synsets(w2)
                if set(hyps) & set(syns):
                    pairs.append((w1, w2))
            return Counter(pairs)
In [5]: def hypernym_features(t1, t2):
            return wordnet features(t1, t2, 'hvpernvms')
In [6]: def hyponym_features(t1, t2):
            return wordnet_features(t1, t2, 'hyponyms')
```

Overview	SNLI and MultiNLI	Hand-built features	nli.experiment	Sentence-encoding	Chained	Attention	Error analysis
00000000	00000000	0000	00000	000000	0000	00000	00000

WordNet features

In [7]: t1 = Tree.fromstring("""(S (NP (D the) (N puppy)) (VP moved))""")

In [8]: t2 = Tree.fromstring("""(S (NP (D the) (N dog)) (VP danced))""")



Overview	SNLI and MultiNLI	Hand-built features	nli.experiment	Sentence-encoding	Chained	Attention	Error analysis
00000000	00000000	0000	00000	000000	0000	00000	00000

Other hand-built features


- 1. Additional WordNet relations
- 2. Edit distance
- 3. Word differences (cf. word overlap)
- 4. Alignment-based features
- 5. Negation
- 7. Named entity features

Overview	SNLI and MultiNLI	Hand-built features	nli.experiment	Sentence-encoding	Chained	Attention	Error analysis
00000000	00000000	0000	00000	000000	0000	00000	00000

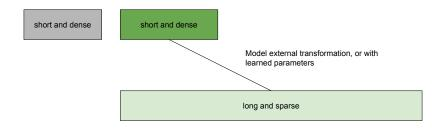
Combining dense and sparse representations

short and dense

long and sparse



Combining dense and sparse representations



Overview	SNLI and MultiNLI	Hand-built features	nli.experiment	Sentence-encoding	Chained	Attention	Error analysis
00000000	00000000	0000	00000	000000	0000	00000	00000

nli.experiment

1. Overview

- 2. SNLI and MultiNLI
- 3. Hand-built features

4. nli.experiment

- 5. Sentence-encoding models
- 6. Chained models
- 7. Attention
- 8. Error analysis

```
Overview
           SNLL and MultiNLL
                            Hand-built features
                                              nli.experiment
                                                             Sentence-encoding
                                                                               Chained
                                                                                        Attention
                                                                                                  Error analysis
                                               ••••••
Complete experiment with nli.experiment
                 In [1]: from collections import Counter
                         import nli
                         import os
                        from sklearn.linear model import LogisticRegression
                        import utils
                 In [2]: SNLI_HOME = os.path.join("data", "nlidata", "snli_1.0")
                 In [3]: def word overlap phi(t1, t2):
                            overlap = set([w1 for w1 in t1.leaves() if w1 in t2.leaves()])
                            return Counter(overlap)
                 In [4]: def fit_softmax(X, y):
                            mod = LogisticRegression(
                                fit_intercept=True, solver='liblinear', multi_class='auto')
                            mod.fit(X. v)
                            return mod
                 In [5]: train_reader_10 = nli.SNLITrainReader(SNLI_HOME, samp_percentage=0.10)
                 In [6]: basic_experiment = nli.experiment(
                            train reader 10.
                            word_overlap_phi,
                            fit_softmax,
                            assess_reader=None,
                                                        # Default
                            train size=0.7.
                                                          # Default
                            score func=utils.safe macro f1, # Default
                            vectorize=True.
                                                           # Default
                            verbose=True.
                                                           # Default
                            random state=None)
                                                           # Default
```

```
    Overview
    SNLI and MultiNLI
    Hand-built features
    nli.experiment
    Sentence-encoding
    Chained
    Attention
    Error analysis

    00000000
    00000000
    0000
    0000
    00000
    00000
    00000
    00000
```

Hyperparameter selection on train subsets

```
In [1]: from collections import Counter
    import nli
    import os
    from sklearn.linear_model import LogisticRegression
    import utils
In [2]: SNLI_HOME = os.path.join("data", "nlidata", "snli_1.0")
In [3]: def word_overlap_phi(t1, t2):
        overlap = set([w1 for w1 in t1.leaves() if w1 in t2.leaves()])
        return Counter(overlap)
```

```
In [4]: def fit_softmax_with_crossvalidation(X, y):
    basemod = LogisticRegression(
        fit_intercept=True, solver='liblinear', multi_class='auto')
    param_grid = {'C': [0.6, 0.7, 0.8, 1.0, 1.1], 'penalty': ['11','12']}
    best_mod = utils.fit_classifier_with_crossvalidation(
        X, y, basemod, cv=3, param_grid=param_grid)
    return best_mod
In [5]: # Select hyperparameters based on a subset of the data:
    tuning_experiment = nli.experiment(
        nli.SNLITarinReader(SNLL_HOME, samp_percentage=0.10),
        word_overlap_phi,
        fit_softmax_with_crossvalidation)
Best params: {'C': 1.0, 'penalty': '12'}
Best score: 0.413
```

```
    Overview
    SNLI and MultiNLI
    Hand-built features
    nli.experiment
    Sentence-encoding
    Chained
    Attention
    Error analysis

    00000000
    00000000
    0000000
    0000000
    0000000
    000000
    000000
    000000
```

Hyperparameter selection on train subsets

```
In [1]: from collections import Counter
    import nli
    import os
    from sklearn.linear_model import LogisticRegression
    import utils
In [2]: SNLI_HOME = os.path.join("data", "nlidata", "snli_1.0")
In [3]: def word_overlap_phi(t1, t2):
        overlap = set([w1 for w1 in t1.leaves() if w1 in t2.leaves()])
        return Counter(overlap)
```

```
In [6]: def fit_softmax_classifier_with_preselected_params(X, y):
    mod = LogisticRegression(
        fit_intercept=True, solver='liblinear', multi_class='auto',
        C=1.0, penalty='l2')
    mod.fit(X, y)
    return mod
In [7]: # Use the selected hyperparamters in a (costly) full dataset training run:
    full_experiment = nli.experiment(
        nli.SNLITrainReader(SNLI_HOME),
        word_overlap_phi,
        fit_softmax_classifier_with_preselected_params,
        assess_reader=nli.SNLIDevReader(SNLI_HOME))
```

Hyperparameter selection with a few iterations

```
In [8]: def fit_softmax_with_crossvalidation_small_iter(X, y):
            basemod = LogisticRegression(
                fit intercept=True, solver='liblinear', multi class='auto'.
                max iter=3)
            param grid = {'C': [0.6, 0.7, 0.8, 1.0, 1.1], 'penalty': ['11','12']}
            best mod = utils.fit classifier with crossvalidation(
                X. v. basemod, cv=3, param grid=param grid)
            return best mod
In [9]: # Select hyperparameters based on a few iterations:
        tuning experiment small iter = nli.experiment(
            nli.SNLITrainReader(SNLI HOME).
            word overlap phi.
            fit softmax with crossvalidation small iter)
.../base.py:922: ConvergenceWarning: Liblinear failed to converge,
increase the number of iterations.
Best params: {'C': 1.0, 'penalty': 'l1'}
Best score: 0.425
```

 Overview
 SNL1 and MultiNLI
 Hand-built features
 nil.experiment
 Sentence-encoding
 Chained
 Attention
 Error analysis

 0000000
 00000000
 00000
 000000
 000000
 000000
 000000
 000000
 000000
 000000
 000000
 000000
 000000
 000000
 000000
 000000
 0000000
 0000000
 000000
 000000
 000000
 000000
 000000
 000000
 000000
 000000
 000000
 000000
 000000
 000000
 000000
 000000
 000000
 000000
 000000
 000000
 000000
 000000
 000000
 000000
 000000
 000000
 000000
 000000
 000000
 000000
 000000
 000000
 000000
 000000
 000000
 000000
 000000
 000000
 000000
 000000
 000000
 000000
 000000
 000000
 000000
 000000
 000000
 000000
 000000
 000000
 000000
 000000
 000000
 000000
 000000
 000000
 000000
 <td

A hypothesis-only experiment

```
In [1]: from collections import Counter
        import nli
        import os
       from sklearn.dummy import DummyClassifier
        from sklearn.linear_model import LogisticRegression
        import utils
In [2]: SNLI_HOME = os.path.join("data", "nlidata", "snli_1.0")
In [3]: def hypothesis_only_unigrams_phi(t1, t2):
            return Counter(t2.leaves())
In [4]: def fit_softmax_classifier_with_preselected_params(X, y):
            mod = LogisticRegression(
                fit_intercept=True, solver='liblinear', multi_class='auto',
                C=1.0, penalty='12')
            mod.fit(X, y)
            return mod
In [5]: hypothesis_only_experiment = nli.experiment(
            nli.SNLITrainReader(SNLI_HOME),
            hypothesis_only_unigrams_phi,
            fit_softmax_classifier_with_preselected_params,
            assess_reader=nli.SNLIDevReader(SNLI_HOME))
               precision
                            recall f1-score
                                               support
                   0.654
contradiction
                             0.631
                                       0.642
                                                   3278
                             0.715
                                                   3329
   entailment
                   0.639
                                       0.675
      neutral
                   0.670
                             0.613
                                       0.640
                                                   3235
   micro avg
                   0.653
                             0.653
                                       0.653
                                                   9842
   macro avg
                   0.655
                             0.653
                                       0.653
                                                   9842
 weighted avg
                   0.654
                                                   9842
                             0.653
                                       0.653
```

A hypothesis-only experiment

```
In [6]: def fit_dummy_classifier(X, y):
            mod = DummyClassifier(strategy='stratified')
            mod.fit(X, v)
            return mod
In [7]: random experiment = nli.experiment(
            nli_SNLITrainReader(SNLI HOME).
            lambda t1, t2: {'constant': 1}, # `DummyClassifier` ignores this!
            fit dummy classifier.
            assess_reader=nli.SNLIDevReader(SNLI_HOME))
               precision
                           recall f1-score
                                               support
contradiction
                   0.336
                             0.338
                                       0.337
                                                  3278
   entailment
                   0.336
                             0.330
                                       0.333
                                                  3329
      neutral
                   0.331
                             0.335
                                       0.333
                                                   3235
   micro avg
                   0.334
                             0.334
                                       0.334
                                                  9842
                   0.334
                             0.334
                                       0.334
                                                  9842
   macro avg
 weighted avg
                   0.334
                             0.334
                                       0.334
                                                   9842
```

OverviewSNLI and MultiNLIHand-built featuresnli.experimentSentence-encodingChainedAttentionError analysis000

A premise-only experiment

In [8]: def pr re	emise_only_u turn Counter	· ·		:			
<pre>In [9]: premise_only_experiment = nli.experiment(</pre>							
	precision	recall	f1-score	support			
contradiction entailment neutral	0.340	0.388	0.363				
micro avg macro avg weighted avg	0.336		0.333	9842 9842 9842			

OverviewSNLI and MultiNLIHand-built featuresnli.experimentSentence-encodingChainedAttentionError analysis000

A premise-only experiment

In [8]: def pr re	emise_only_u turn Counter			:				
<pre>In [9]: premise_only_experiment = nli.experiment(</pre>								
	precision	recall	f1-score	support				
contradiction	0.337	0.255	0.290	3278				
entailment	0.340	0.388	0.363	3329				
neutral	0.330	0.364	0.346	3235				
micro avg	0.336	0.336	0.336	9842				
macro avg	0.336	0.336	0.333	9842				
weighted avg	0.336	0.336	0.333	9842				

- A result of the data collection method: each premise is paired with one hypothesis from each class.
- The logistic regression premise-only baseline for the word-entailment bake-off is ≈0.47, vs. ≈0.50 for hypothesis-only.

Overview	SNLI and MultiNLI	Hand-built features	nli.experiment	Sentence-encoding	Chained	Attention	Error analysis
00000000	00000000	0000	00000	000000	0000	00000	00000

Sentence-encoding models

1. Overview

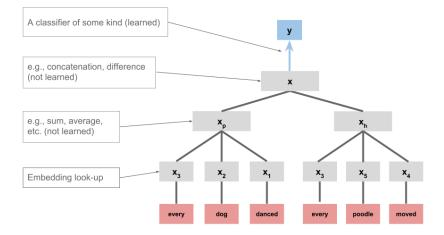
- 2. SNLI and MultiNLI
- 3. Hand-built features
- 4. nli.experiment

5. Sentence-encoding models

- 6. Chained models
- 7. Attention
- 8. Error analysis

Overview	SNLI and MultiNLI	Hand-built features	nli.experiment	Sentence-encoding	Chained	Attention	Error analysis
00000000	00000000	0000	00000	00000	0000	00000	00000

Distributed representations as features



 Overview
 SNLI and MultiNLI
 Hand-built features
 nli.experiment
 Sentence-encoding
 Chained
 Attention
 Error analysis

 00000000
 00000
 0000
 0000
 0000
 0000
 0000
 0000
 0000
 0000
 0000
 0000
 0000
 0000
 0000
 0000
 0000
 0000
 0000
 0000
 0000
 0000
 00000
 00000
 00000
 00000
 00000
 00000
 00000
 00000
 00000
 00000
 00000
 00000
 00000
 00000
 00000
 00000
 00000
 00000
 00000
 00000
 00000
 00000
 00000
 00000
 00000
 00000
 00000
 00000
 00000
 00000
 00000
 00000
 00000
 00000
 00000
 00000
 00000
 00000
 00000
 00000
 00000
 00000
 00000
 00000
 00000
 00000
 00000
 00000
 00000
 00000
 00000
 00000
 00000
 00000
 00000
 0

Code: Distributed representations as features

```
In [1]: import nli
        import numpy as np
        import os
        from sklearn.linear_model import LogisticRegression
        import utils
In [2]: SNLI_HOME = os.path.join("data", "nlidata", "snli_1.0")
        GLOVE_HOME = os.path.join('data', 'glove.6B')
In [3]: glove_lookup = utils.glove2dict(
            os.path.join(GLOVE_HOME, 'glove.6B.50d.txt'))
In [4]: def _get_tree_vecs(tree, lookup, np_func):
            allvecs = np.array([lookup[w] for w in tree.leaves() if w in lookup])
            if len(allvecs) == 0:
                dim = len(next(iter(lookup.values())))
                feats = np.zeros(dim)
            else:
                feats = np_func(allvecs, axis=0)
            return feats
In [5]: def glove_leaves_phi(t1, t2, np_func=np.sum):
            prem_vecs = _get_tree_vecs(t1, glove_lookup, np_func)
            hyp_vecs = _get_tree_vecs(t2, glove_lookup, np_func)
            return np.concatenate((prem_vecs, hyp_vecs))
In [6]: def glove_leaves_sum_phi(t1, t2):
            return glove_leaves_phi(t1, t2, np_func=np.sum)
```

 Overview
 SNLI and MultiNLI
 Hand-built features
 nli.experiment
 Sentence-encoding
 Chained
 Attention
 Error analysis

 0000000
 00000
 0000
 00000
 00000
 00000
 00000
 00000
 00000
 00000
 00000
 00000
 00000
 00000
 00000
 00000
 00000
 00000
 00000
 00000
 00000
 00000
 00000
 00000
 00000
 00000
 00000
 00000
 00000
 00000
 00000
 00000
 00000
 00000
 00000
 00000
 00000
 00000
 00000
 00000
 00000
 00000
 00000
 00000
 00000
 00000
 00000
 00000
 00000
 00000
 00000
 00000
 00000
 00000
 00000
 00000
 00000
 00000
 00000
 00000
 00000
 00000
 00000
 00000
 00000
 00000
 00000
 00000
 00000
 00000
 00000
 00000
 00000
 00000
 00000
 00000
 00000<

Code: Distributed representations as features

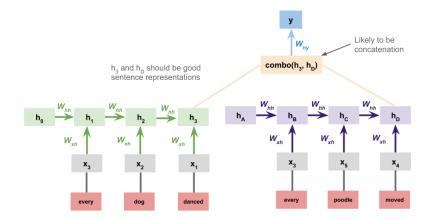
```
In [7]: def fit softmax(X, v):
            mod = LogisticRegression(
                fit_intercept=True, solver='liblinear', multi_class='auto')
            mod.fit(X, y)
            return mod
In [8]: glove_sum_experiment = nli.experiment(
            nli.SNLITrainReader(SNLI_HOME),
            glove_leaves_sum_phi,
            fit softmax.
            assess reader=nli_SNLIDevReader(SNLI HOME).
            vectorize=False) # We already have vectors!
               precision
                            recall f1-score
                                                support
contradiction
                   0.505
                             0.476
                                        0.490
                                                   3278
   entailment
                   0.500
                             0.561
                                       0.529
                                                   3329
                   0.549
                             0.513
                                        0.530
                                                   3235
      neutral
                   0.517
                             0.517
                                       0.517
                                                   9842
    micro avg
                   0.518
                             0.516
                                       0.516
    macro avg
                                                   9842
 weighted avg
                   0.518
                             0.517
                                        0.516
                                                   9842
```

Rationale for sentence-encoding models

- Encoding the premise and hypothesis separately might give the model a chance to find rich abstract relationships between them.
- 2. Sentence-level encoding could facilitate transfer to other tasks (Dagan et al.'s (2006) vision).

Overview	SNLI and MultiNLI	Hand-built features	nli.experiment	Sentence-encoding	Chained	Attention	Error analysis
00000000	00000000	0000	00000	000000	0000	00000	00000

Sentence-encoding RNNs



PyTorch strategy: Sentence-encoding RNNs

The full implementation is in nli_02_models.ipynb.

TorchRNNSentenceEncoderDataset

This is conceptually a list of pairs of sequences, each with their lengths, and a label vector:

[([every, dog, danced], [every, poodle, moved]), (3, 3), entailment

TorchRNNSentenceEncoderClassifierModel

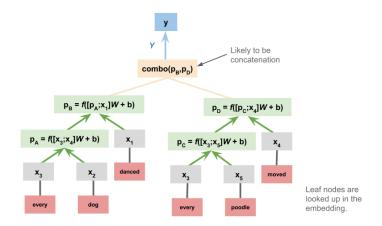
This is concetually a premise RNN and a hypothesis RNN. The forward method uses them to process the two parts of the example, concatenate the outputs of those passes, and feed them into a classifier.

TorchRNNSentenceEncoderClassifier

This is basically unchanged from its super class TorchRNNClassifier, except the predict_proba method needs to deal with the new example format.

Overview	SNLI and MultiNLI	Hand-built features	nli.experiment	Sentence-encoding	Chained	Attention	Error analysis
00000000	00000000	0000	00000	000000	0000	00000	00000

Sentence-encoding TreeNNs



Overview	SNLI and MultiNLI	Hand-built features	nli.experiment	Sentence-encoding	Chained	Attention	Error analysis
00000000	00000000	0000	00000	000000	0000	00000	00000

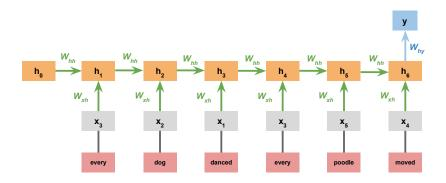
Chained models

1. Overview

- 2. SNLI and MultiNLI
- 3. Hand-built features
- 4. nli.experiment
- 5. Sentence-encoding models
- 6. Chained models
- 7. Attention
- 8. Error analysis

Overview	SNLI and MultiNLI	Hand-built features	nli.experiment	Sentence-encoding	Chained	Attention	Error analysis
00000000	00000000	0000	00000	000000	0000	00000	00000

Simple RNN



Rationale for sentence-encoding models

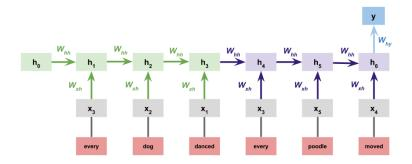
- 1. The premise truly establishes the context for the hypothesis.
- 2. Might be seen as corresponding to a real processing model.

Code snippet: Simple RNN

```
In [1]: import nli
        import os
        from torch_rnn_classifier import TorchRNNClassifier
        import utils
In [2]: SNLI HOME = os.path.join("data", "nlidata", "snli 1.0")
In [3]: # Consider adding a fixed boundary symbol between premise and hypothesis.
        def simple_chained_rep_rnn_phi(t1, t2):
            return t1.leaves() + t2.leaves()
In [4]: def fit simple chained rnn(X, v):
            vocab = utils.get_vocab(X, n_words=10000)
            mod = TorchRNNClassifier(vocab, hidden dim=50, max iter=50)
            mod.fit(X, v)
            return mod
In [5]: simple_chained_rnn_experiment = nli.experiment(
            nli.SNLITrainReader(SNLI_HOME, samp_percentage=0.10),
            simple_chained_rep_rnn_phi,
            fit_simple_chained_rnn,
            vectorize=False)
```

Overview	SNLI and MultiNLI	Hand-built features	nli.experiment	Sentence-encoding	Chained	Attention	Error analysis
00000000	00000000	0000	00000	000000	0000	00000	00000

Premise and hypothesis RNNs



The PyTorch implementation strategy is similar to the one outlined earlier for sentence-encoding RNNs, except the final hidden state of the premise RNN becomes the initial hidden state for the hypothesis RNN.

Overview	SNLI and MultiNLI	Hand-built features	nli.experiment	Sentence-encoding	Chained	Attention	Error analysis
00000000	00000000	0000	00000	000000	0000	00000	00000

Attention

1. Overview

- 2. SNLI and MultiNLI
- 3. Hand-built features
- 4. nli.experiment
- 5. Sentence-encoding models
- 6. Chained models

7. Attention

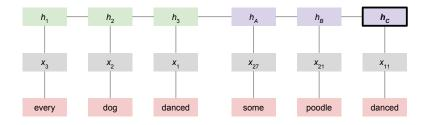
8. Error analysis

Overview	SNLI and MultiNLI	Hand-built features	nli.experiment	Sentence-encoding	Chained	Attention	Error analysis
00000000	00000000	0000	00000	000000	0000	0000	00000

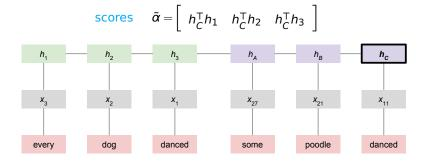
Guiding ideas

- 1. We need more connections between premise and hypothesis.
- In processing the hypothesis, the model needs "reminders" of what the premise contained; the final premise hidden state isn't enough.
- 3. Soft alignment between premise and hypothesis a neural interpretation of an old idea in NLI.

Overview	SNLI and MultiNLI	Hand-built features	nli.experiment	Sentence-encoding	Chained	Attention	Error analysis
00000000	00000000	0000	00000	000000	0000	0000	00000



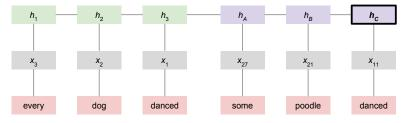
Overview	SNLI and MultiNLI	Hand-built features	nli.experiment	Sentence-encoding	Chained	Attention	Error analysis
00000000	00000000	0000	00000	000000	0000	0000	00000



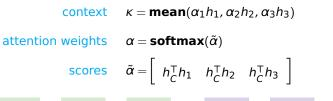
Overview	SNLI and MultiNLI	Hand-built features	nli.experiment	Sentence-encoding	Chained	Attention	Error analysis
00000000	00000000	0000	00000	000000	0000	0000	00000

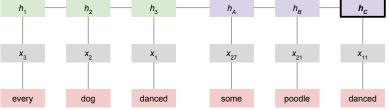
attention weights $\alpha = \mathbf{softmax}(\tilde{\alpha})$

scores
$$\tilde{\alpha} = \begin{bmatrix} h_C^{\mathsf{T}} h_1 & h_C^{\mathsf{T}} h_2 & h_C^{\mathsf{T}} h_3 \end{bmatrix}$$



Overview	SNLI and MultiNLI	Hand-built features	nli.experiment	Sentence-encoding	Chained	Attention	Error analysis
00000000	00000000	0000	00000	000000	0000	0000	00000





Overview	SNLI and MultiNLI	Hand-built features	nli.experiment	Sentence-encoding	Chained	Attention	Error analysis
00000000	00000000	0000	00000	000000	0000	0000	00000

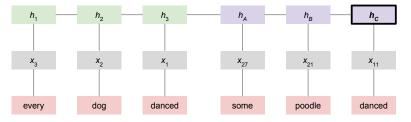
attention combo $\tilde{h} = \tanh([\kappa; h_C]W_{\kappa})$

context $\kappa =$ **mean** $(\alpha_1 h_1, \alpha_2 h_2, \alpha_3 h_3)$

attention weights

 $lpha = extsf{softmax}(ilde{lpha})$

scores
$$\tilde{\alpha} = \begin{bmatrix} h_C^{\mathsf{T}} h_1 & h_C^{\mathsf{T}} h_2 & h_C^{\mathsf{T}} h_3 \end{bmatrix}$$



Overview	SNLI and MultiNLI	Hand-built features	nli.experiment	Sentence-encoding	Chained	Attention	Error analysis
00000000	00000000	0000	00000	000000	0000	0000	00000


attention combo $\tilde{h} = \tanh([\kappa; h_C]W_\kappa) \text{ or } \tilde{h} = \tanh(\kappa W_\kappa + h_C W_h)$

context $\kappa = \mathbf{mean}(\alpha_1h_1, \alpha_2h_2, \alpha_3h_3)$

attention weights

 $lpha = extsf{softmax}(ilde{lpha})$

scores	$\tilde{\alpha} = \left[\right]$	$h_C^\top h_1$	$h_C^{T}h_2$	$h_C^{\top}h_3$]
--------	-----------------------------------	----------------	--------------	-----------------	---



Global attention

classifier $y = \mathbf{softmax}(\tilde{h}W + b)$

attention combo

$$\tilde{h} = \operatorname{tanh}([\kappa; h_C]W_{\kappa})$$

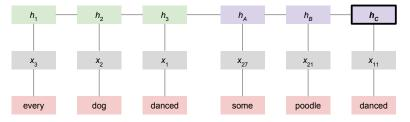
context H

 $\kappa = \mathbf{mean}(\alpha_1h_1, \alpha_2h_2, \alpha_3h_3)$

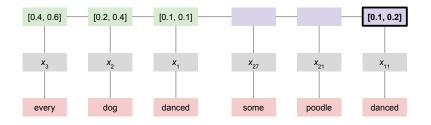
attention weights

$$lpha = extsf{softmax}(ilde{lpha})$$

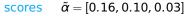
scores
$$\tilde{\alpha} = \left[\begin{array}{cc} h_C^{\mathsf{T}} h_1 & h_C^{\mathsf{T}} h_2 & h_C^{\mathsf{T}} h_3 \end{array} \right]$$

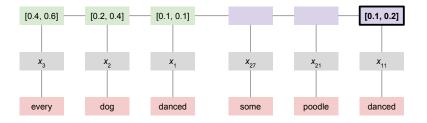


Overview	SNLI and MultiNLI	Hand-built features	nli.experiment	Sentence-encoding	Chained	Attention	Error analysis
00000000	00000000	0000	00000	000000	0000	0000	00000



Overview	SNLI and MultiNLI	Hand-built features	nli.experiment	Sentence-encoding	Chained	Attention	Error analysis
00000000	00000000	0000	00000	000000	0000	0000	00000

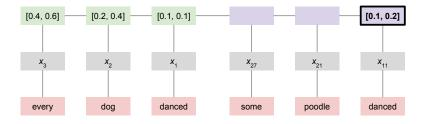




Overview	SNLI and MultiNLI	Hand-built features	nli.experiment	Sentence-encoding	Chained	Attention	Error analysis
00000000	00000000	0000	00000	000000	0000	0000	00000

attention weights $\alpha = [0.35, 0.33, 0.31]$

scores $\tilde{\alpha} = [0.16, 0.10, 0.03]$

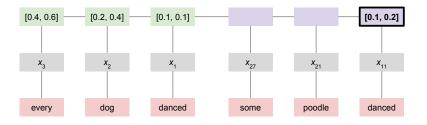


Overview	SNLI and MultiNLI	Hand-built features	nli.experiment	Sentence-encoding	Chained	Attention	Error analysis
00000000	00000000	0000	00000	000000	0000	0000	00000

 $\kappa = \text{mean}(.35 \cdot [.4, .6], .33 \cdot [.2, .4], .31 \cdot [.1, .1])$ context

attention weights $\alpha = [0.35, 0.33, 0.31]$

scores $\tilde{\alpha} = [0.16, 0.10, 0.03]$




Overview	SNLI and MultiNLI	Hand-built features	nli.experiment	Sentence-encoding	Chained	Attention	Error analysis
00000000	00000000	0000	00000	000000	0000	0000	00000

 $\tilde{h} = \tanh([0.07, 0.11, 0.1, 0.2]W_{\kappa})$ attention combo

> $\kappa = \text{mean}(.35 \cdot [.4, .6], .33 \cdot [.2, .4], .31 \cdot [.1, .1])$ context

attention weights $\alpha = [0.35, 0.33, 0.31]$

scores $\tilde{\alpha} = [0.16, 0.10, 0.03]$



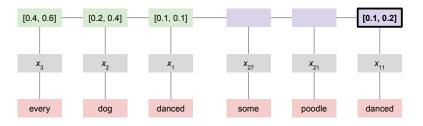
Overview	SNLI and MultiNLI	Hand-built features	nli.experiment	Sentence-encoding	Chained	Attention	Error analysis
00000000	00000000	0000	00000	000000	0000	0000	00000

а

classifier	$y = extsf{softmax}(ilde{h} W + b)$			
attention combo	$\tilde{h} = \operatorname{tanh}([0.07, 0.11, 0.1, 0.2]W_{\kappa})$			
context	$\boldsymbol{\kappa} = \mathbf{mean}(.35 \cdot [.4, .6], .33 \cdot [.2, .4], .31 \cdot [.1, .1])$			
attention weights	$\alpha = [0.35, 0.33, 0.31]$			

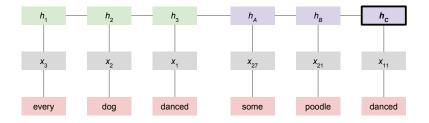
scores

 $ilde{lpha} = [0.16, 0.10, 0.03]$



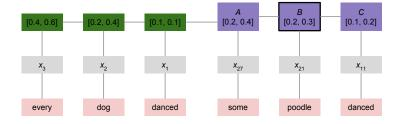
Other scoring functions (Luong et al. 2015)

$$\mathbf{score}(h_C, h_i) = \begin{cases} h_C^{\mathsf{T}} h_i & \text{dot} \\ h_C^{\mathsf{T}} W_\alpha h_i & \text{general} \\ W_\alpha[h_C; h_i] & \text{concat} \end{cases}$$

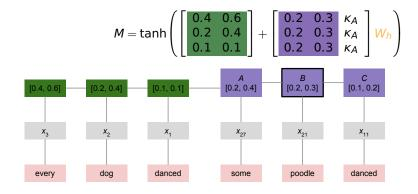


Overview	SNLI and MultiNLI	Hand-built features	nli.experiment	Sentence-encoding	Chained	Attention	Error analysis
00000000	00000000	0000	00000	000000	0000	00000	00000

Word-by-word attention



Word-by-word attention



Overview	SNLI and MultiNLI	Hand-built features	nli.experiment	Sentence-encoding	Chained	Attention	Error analysis
00000000	00000000	0000	00000	000000	0000	00000	00000

Word-by-word attention

 $\alpha_B = \mathbf{softmax}(MW)$

$$M = \tanh\left(\begin{bmatrix} 0.4 & 0.6 \\ 0.2 & 0.4 \\ 0.1 & 0.1 \end{bmatrix} + \begin{bmatrix} 0.2 & 0.3 \\ 0.2 & 0.3 \\ 0.2 & 0.3 \\ 0.2 & 0.3 \end{bmatrix} \begin{array}{c} \kappa_A \\ \kappa_A \\ 0.2 & 0.3 \\ \kappa_A \\ 0.2 & 0.3 \end{array} \right) W_h\right)$$

$$\begin{bmatrix} 0.4, 0.6 \\ 0.2, 0.4 \end{bmatrix} - \begin{bmatrix} 0.1, 0.1 \\ 0.2, 0.4 \end{bmatrix} - \begin{bmatrix} 0.2, 0.4 \\ 0.2,$$

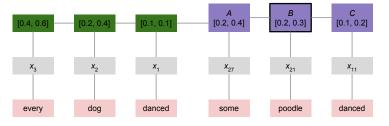
Word-by-word attention

context at
$$B$$
 $\kappa_B = \begin{bmatrix} 0.4 & 0.6 \\ 0.2 & 0.4 \\ 0.1 & 0.1 \end{bmatrix} \alpha_B + \tanh(\kappa_A W_\alpha)$

weights at B

 $\alpha_B = \mathbf{softmax}(M_W)$

$$M = \tanh\left(\left[\begin{array}{cccc} 0.4 & 0.6 \\ 0.2 & 0.4 \\ 0.1 & 0.1 \end{array}\right] + \left[\begin{array}{cccc} 0.2 & 0.3 & \kappa_A \\ 0.2 & 0.3 & \kappa_A \\ 0.2 & 0.3 & \kappa_A \end{array}\right] W_h$$



Word-by-word attention

classifier input

$$\tilde{h} = \operatorname{tanh}([\kappa_C; h_C]W_\kappa)$$

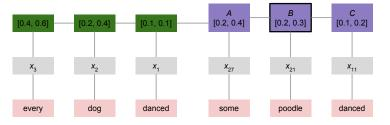
$$n = \operatorname{tann}([\kappa_C; n_C] W_{\kappa})$$

$$\kappa_B = \begin{bmatrix} 0.4 & 0.6 \\ 0.2 & 0.4 \\ 0.1 & 0.1 \end{bmatrix} \alpha_B + \tanh(\kappa_A W_\alpha)$$

weights at B

$$\alpha_B = \mathbf{softmax}(M_W)$$

$$M = \tanh\left(\begin{bmatrix} 0.4 & 0.6 \\ 0.2 & 0.4 \\ 0.1 & 0.1 \end{bmatrix} + \begin{bmatrix} 0.2 & 0.3 & \kappa_A \\ 0.2 & 0.3 & \kappa_A \\ 0.2 & 0.3 & \kappa_A \end{bmatrix} W_h$$



Overview	SNLI and MultiNLI	Hand-built features	nli.experiment	Sentence-encoding	Chained	Attention	Error analysis
00000000	00000000	0000	00000	000000	0000	00000	00000

Other variants

- Local attention (Luong et al. 2015) builds connections between selected points in the premise and hypothesis.
- Word-by-word attention can be set up in many ways, with many more learned parameters than my simple example. A pioneering instance for NLI is Rocktäschel et al. 2016.
- The attention representation at time *t* could be appended to the hidden representation at *t* + 1 (Luong et al. 2015).
- Vaswani et al. (2017) use attention for their *primary* connections, a reversal of the usual pattern.
- Memory networks (Weston et al. 2015) can be used to address similar issues related to properly recalling past experiences.

Overview	SNLI and MultiNLI	Hand-built features	nli.experiment	Sentence-encoding	Chained	Attention	Error analysis
00000000	00000000	0000	00000	000000	0000	00000	00000

Error analysis

1. Overview

- 2. SNLI and MultiNLI
- 3. Hand-built features
- 4. nli.experiment
- 5. Sentence-encoding models
- 6. Chained models
- 7. Attention
- 8. Error analysis

 Overview
 SNLI and MultiNLI
 Hand-built features
 nli.experiment
 Sentence-encoding
 Chained
 Attention
 Error analysis

 00000000
 00000000
 00000
 000000
 000000
 00000
 00000
 00000
 00000
 000000
 00000
 00000
 00000
 00000
 00000
 00000
 00000
 00000
 00000
 00000
 00000
 00000
 00000
 00000
 00000
 00000
 00000
 00000
 00000
 00000
 00000
 00000
 00000
 00000
 00000
 00000
 00000
 00000
 00000
 00000
 00000
 00000
 00000
 00000
 00000
 00000
 00000
 00000
 00000
 00000
 00000
 00000
 00000
 00000
 00000
 00000
 00000
 00000
 00000
 00000
 00000
 00000
 00000
 00000
 00000
 00000
 00000
 00000
 00000
 00000
 00000
 00000
 00000
 000000
 00000
 00000
 <

MultiNLI annotations

Annotations	Premise	Relation	Hypothesis
#MODAL, #COREF	Students of human misery can savor its underlying sadness and futility. entailment	entailment	Those who study human misery will savor the sadness and futility.
#NEGATION, #TENSE_ DIFFERENCE, #CONDITIONAL	oh really it wouldn't matter if we plant them when it was starting to get warmer	contradiction	It is better to plant when it is colder.
#QUANTIFIER, #AC- TIVE/PASSIVE	They consolidated programs to increase efficiency and deploy resources more effectively	entailment	Programs to increase efficiency were consolidated.

 Overview
 SNLI and MultiNLI
 Hand-built features
 nli.experiment
 Sentence-encoding
 Chained
 Attention
 Error analysis

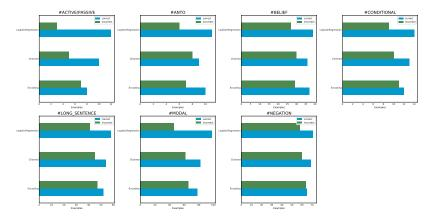
 00000000
 00000000
 00000
 00000
 00000
 00000
 00000
 00000
 00000
 00000
 00000
 00000
 00000
 00000
 00000
 00000
 00000
 00000
 00000
 00000
 00000
 00000
 00000
 00000
 00000
 00000
 00000
 00000
 00000
 00000
 00000
 00000
 00000
 00000
 00000
 00000
 00000
 00000
 00000
 00000
 00000
 00000
 00000
 00000
 00000
 00000
 00000
 00000
 00000
 00000
 00000
 00000
 00000
 00000
 00000
 00000
 00000
 00000
 00000
 00000
 00000
 00000
 00000
 00000
 00000
 00000
 00000
 00000
 00000
 00000
 00000
 00000
 00000
 00000
 00000
 00000
 0

Matched MultiNLI annotations

Model	Features	Macro-F1
Logistic regression	cross-product	0.58
Chained LSTM	random embedding	0.55
Sentence-encoding LSTM	random embedding	0.51

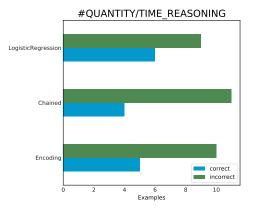
- Logistic regression tuned hyperparameters: C (0.1 to 1.2 by 0.1) and penalty (L1, L2). Model file is ≈ 600MB; ≈ 16M features.
- LSTM tuned hyperparameters: embed_dim (50, 100), hidden_dim (50, 100, 150), learning rate (0.001, 0.01, 0.05), and activation function (Tanh, ReLU). Model files are ≈ 1MB each.

All models more correct than incorrect

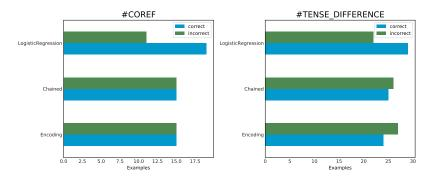




All models more incorrect than correct

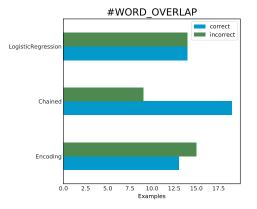


Only Logistic Regression more correct than incorrect

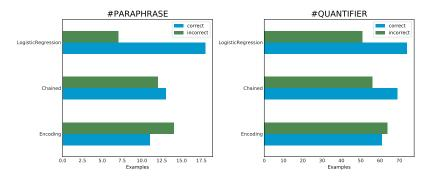




Only chained LSTM more correct than incorrect



Only sentence-encoding LSTM more incorrect than correct



(There were no categories in which only the sentence-encoding LSTM was more correct than incorrect.)

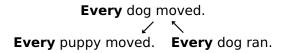
OverviewSNLI and MultiNLIHand-built featuresnli.experimentSentence-encodingChainedAttentionError analysis00

Testing for specific patterns

Does your model know that negation is downward monotone?

Fido moved.	Fido did n't move.
Ť	\downarrow
Fido ran.	Fido didn't run.

Does your model know that *every* is downward monotone on its first argument and upward monotone on its second?

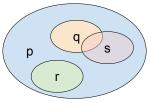


Does your model systematically capture such patterns?

Probing with artificial data

Negation (after MacCartney & Manning 2007)

	not- <i>p,</i> not-q	p, not-q	not- <i>p, q</i>
p disjoint q p equal q p neutral q p subset q p superset q	neutral equal neutral superset subset	subset disjoint neutral disjoint neutral	superset disjoint neutral neutral disjoint



The issue

If your model does perfectly on a doubly negated dataset, will its performance generalize to triply negated cases? This would be evidence that it had truly learned the algebra of negation. See Bowman et al. 2015b; Evans et al. 2018; Geiger et al. 2018.

References I

- Bos, Johan & Katja Markert. 2005. Recognising textual entailment with logical inference. In Proceedings of human language technology conference and conference on empirical methods in natural language processing, 628–635. Stroudsburg, PA: ACL.
- Bowman, Samuel R., Gabor Angeli, Christopher Potts & Christopher D. Manning. 2015a. Learning natural language inference from a large annotated corpus. In Proceedings of the 2015 conference on Empirical Methods in Natural Language Processing, 632–642. Stroudsburg, PA: Association for Computational Linguistics.
- Bowman, Samuel R., Christopher Potts & Christopher D. Manning. 2015b. Recursive neural networks can learn logical semantics. In Proceedings of the 3rd workshop on continuous vector space models and their compositionality, Stroudsburg, PA: Association for Computational Linquistics.
- Crouch, Richard, Lauri Karttunen & Annie Zaenen. 2006. Circumscribing is not excluding: A reply to Manning. Ms., Palo Alto Research Center.
- Dagan, Ido, Oren Glickman & Bernardo Magnini. 2006. The PASCAL recognising textual entailment challenge. In J. Quinonero-Candela, I. Dagan, B. Magnini & F. d'Alché Buc (eds.), Machine learning challenges, lecture notes in computer science, vol. 3944, 177–190. Springer-Verlag.
- Evans, Richard, David Saxton, David Amos, Pushmeet Kohli & Edward Grefenstette. 2018. Can neural networks understand logical entailment? arXiv:1802.08535.
- Geiger, Atticus, Ignacio Cases, Lauri Karttunen & Christopher Potts. 2018. Stress-testing neural models of natural language inference with multiply-quantified sentences. Ms., Stanford University. arXiv 1810.13033.
- Goldberg, Yoav. 2015. A primer on neural network models for natural language processing. Ms., Bar Ilan University. Gururangan, Suchin, Swabha Swavamdipta, Omer Levy, Roy Schwartz, Samuel Bowman & Noah A. Smith, 2018.
- Annotation artifacts in natural language inference data. In Proceedings of the 2018 conference of the north american chapter of the association for computational linguistics: Human language technologies, volume 2 (short papers), 107–112. New Orleans, Louisiana: Association for Computational Linguistics. doi:10.18653/v1/N18-2017. https://www.aclweb.org/anthology/N18-2017.
- Hickl, Andrew & Jeremy Bensley. 2007. A discourse commitment-based framework for recognizing textual entailment. In Proceedings of the workshop on textual entailment and paraphrasing, .
- Luong, Thang, Hieu Pham & Christopher D. Manning. 2015. Effective approaches to attention-based neural machine translation. In Proceedings of the 2015 conference on empirical methods in natural language processing, 1412–1421. Lisbon, Portugal: Association for Computational Linguistics. doi:10.18653/v1/D15-1166. https://www.aclweb.org/anthology/D15-1166.

MacCartney, Bill. 2009. Natural language inference: Stanford University dissertation.

MacCartney, Bill & Christopher D. Manning. 2007. Natural logic for textual inference. In Proceedings of the ACL-PASCAL workshop on textual entailment and paraphrasing, 193–200. Prague: Association for Computational Linguistics. http://www.aclweb.org/anthology/W/W97/W07-1431.

References II

- MacCartney, Bill & Christopher D. Manning. 2008. Modeling semantic containment and exclusion in natural language inference. In Proceedings of the 22nd international conference on computational linguistics (coling 2008), 521–528. Manchester, UK: Coling 2008 Organizing Committee. http://www.aclweb.org/anthology/C08-1066.
- MacCartney, Bill & Christopher D. Männing. 2009. An extended model of natural logic. In Proceedings of the eighth international conference on computational semantics, 140–156. Tilburg, The Ntherlands: Association for Computational Linguistics. http://www.acl.web.org/anthology/W89-3714.
- Manning, Christopher D. 2006. Local textual inference: It's hard to circumscribe, but you know it when you see it and NLP needs it. Ms., Stanford University.
- de Marneffe, Marie-Catherine, Bill MacCartney, Trond Grenager, Daniel Cer, Anna Rafferty & Christopher D Manning. 2006. Learning to distinguish valid textual entailments. In Proceedings of the 2nd pascal rte challenge workshop, .
- Pado, Sebastian, Tae-Gil Noh, Asher Stern & Rui Wang. 2013. Design and realization of a modular architecture for textual entailment. Journal of Natural Language Engineering. 21(2). 167–200. doi:10.1017/S1351324913000351.
- Poliak, Adam, Jason Naradowsky, Aparajita Haldar, Rachel Rudinger & Benjamin Van Durme. 2018. Hypothesis only baselines in natural language inference. In Proceedings of the seventh joint conference on lexical and computational semantics, 180–191. New Orleans, Louisiana: Association for Computational Linguistics. http://www.aclweb.org/anthology/S18-2023.
- Rocktäschel, Tim, Edward Grefenstette, Karl Moritz Hermann, Tomás Kočiský & Phil Plunsom. 2016. Reasoning about entailment with neural attention. ArXiv:1509.06664.
- Rudinger, Rachel, Chandler May & Benjamin Van Durme. 2017. Social bias in elicited natural language inferences. In Proceedings of the first acl workshop on ethics in natural language processing, 74–79. Valencia, Spain: Association for Computational Linguistics. http://www.acl.web.org/anthology/W17-1669.
- Tsuchiya, Masatoshi. 2018. Performance impact caused by hidden bias of training data for recognizing textual entailment. In Proceedings of the 11th language resources and evaluation conference, Myazaki, Japan: European Language Resource Association. https://www.aclweb.org/anthology/L18-1239.
- Vaswani, Ashish, Noam Shazeer, Niki Parmar, Jakob Üszkoreit, Llion Jones, Aidan N Gomez, Ł ukasz Kaiser & Illia Polosukhin. 2017. Attention is all you need. In I. Guyon, U. Y. Luxburg, S. Bengio, H. Wallach, R. Fergus, S. Vishwanathan & R. Garnett (eds.), Advances in neural information processing systems 30, 5998–6008. Curran Associates, Inc. http://papers.nips.cc/paper/7181-attention_is-all-you-need.pdf.
- Weston, Jason, Sumit Chopra & Antoine Bordes. 2015. Memory networks. In Proceedings of ICLR 2015, .
- Williams, Adina, Nikita Nangia & Samuel Bowman. 2018. A broad-coverage challenge corpus for sentence understanding through inference. In Proceedings of the 2018 conference of the north american chapter of the association for computational linguistics: Human language technologies, volume 1 (long papers), 1112–1122. Association for Computational Linguistics. doi:10.18653/v1/N18-1101. http://aclweb.org/anthology/N18-1101.

References III

- Young, Peter, Alice Lai, Micah Hodosh & Julia Hockenmaier. 2014. From image descriptions to visual denotations: New similarity metrics for semantic inference over event descriptions. Transactions of the Association for Computational Linguistics 2. 67–78.
- Zaenen, Annie, Lauri Karttunen & Richard Crouch. 2005. Local textual inference: Can it be defined or circumscribed? In Proceedings of the ACL workshop on empirical modeling of semantic equivalence and entailment, 31–36. Ann Arbor, MI: Association for Computational Linguistics. http://www.aclweb.org/anthology/WW85/W05-1266.